



Highly selective palladium–benzothiazole carbene-catalyzed allylation of active methylene compounds under neutral conditions

Antonio Monopoli^{*1}, Pietro Cotugno¹, Carlo G. Zambonin¹, Francesco Ciminale¹ and Angelo Nacci^{*1,2}

Letter

[Open Access](#)

Address:

¹Department of Chemistry, University of Bari Via Orabona 4, 70126 Bari, Italy and ²CNR-ICCOM, Department of Chemistry, University of Bari, Via Orabona 4, 70126 Bari, Italy

Email:

Antonio Monopoli^{*} - antonio.monopoli@uniba.it; Angelo Nacci^{*} - angelo.nacci@uniba.it

^{*} Corresponding author

Keywords:

active methylene compounds; allylic carbonates; Pd–benzothiazol-2-ylidene complex; Tsuji–Trost allylation

Beilstein J. Org. Chem. **2015**, *11*, 994–999.

doi:10.3762/bjoc.11.111

Received: 15 March 2015

Accepted: 20 May 2015

Published: 10 June 2015

In memory of Dr. Francesco Paolo Monopoli.

Associate Editor: K. Itami

© 2015 Monopoli et al; licensee Beilstein-Institut.

License and terms: see end of document.

Abstract

The Pd–benzothiazol-2-ylidene complex **I** was found to be a chemoselective catalyst for the Tsuji–Trost allylation of active methylene compounds carried out under neutral conditions and using carbonates as allylating agents. The proposed protocol consists in a simplified procedure adopting an in situ prepared catalyst from Pd₂dba₃ and 3-methylbenzothiazolium salt **V** as precursors. A comparison of the performance of benzothiazole carbene with phosphanes and an analogous imidazolium carbene ligand is also proposed.

Introduction

The α -allylation of carbonyl compounds is one of the most important reactions in organic chemistry, since it opens the way to the synthesis of a plethora of interesting molecules such as pheromones, perfumes, or bio-active compounds such as prostaglandin E₂ or F_{2 α} . After the pioneering works by Tsuji [1,2] and Trost [3,4], the Pd-catalyzed allylation of various nucleophiles is a largely used strategy and a variety of efficient and robust homogeneous [5–9] and heterogeneous [10–13] Pd catalysts have been reported, until now. Recently, synergistic or cooperative catalysis has been also described for the

Tsuji–Trost allylation, in which the use of a base in combination with a Pd species resulted in better outcomes [14–21].

However, some of these protocols suffer for severe drawbacks such as long reaction times [18,22], undesirable overreactions giving the diallylated compounds [23,24], the need for catalysts that are tedious to prepare [18,19], and the use of toxic or expensive ligands such as phosphanes or phosphites [3,25]. Therefore, the careful selection of a suitable ligand capable for replacing phosphines and improving palladium activity is still

mandatory in these kind of reactions. Among various ligands, N-heterocyclic carbenes (NHCs) have gained greater importance in organometallic chemistry. Unlike phosphanes, NHCs are not toxic and insensitive to air, heat and moisture.

Moreover, the introduction of substituents onto the heterocyclic ring enables the tuning of their steric and electronic properties affecting the catalytic activity of the resulting metal complex [26–29]. Although NHC–Pd complexes have been employed in many C–C bond-forming reactions, to the best of our knowledge they have been scarcely applied to the allylic alkylation of nucleophiles [30–36].

Some years ago, we synthesized the first example of Pd–benzothiazol-2-ylidene complex **I** (Figure 1), which proved to be an efficient catalyst for several C–C coupling reactions (like carbonylations and Heck olefinations) carried out in both conventional solvents [37] and in ionic liquids [38]. Complex **I** is easily prepared from the corresponding thiazolium salt **V** and Pd(OAc)₂, and due to its high stability the complex can be purified by silica gel chromatography.

We report here the use of dicarbenediiodopalladium(II) complex **I**, prepared in situ, as a precatalyst in the Tsuji–Trost ally-

lation of active methylene compounds using carbonates as allylating agents (Scheme 1).

Results and Discussion

Allylic carbonates are suitable reagents for the Tsuji–Trost allylation as they enable to work under neutral conditions. The base required for methylene deprotonation, the alkoxide anion (RO[−]), can in fact originate (in situ) from the degradation of the allylic carbonate by the Pd catalyst [2]. Optimisation of the reaction conditions was carried out on the model substrate diethyl malonate by varying several parameters such as ligands, Pd sources, catalyst loading, temperature and solvents (Table 1).

With regard to the influence of ligands, the efficiency of benzothiazole–carbene was compared with that of sulfides **II** and **III**, both in the presence and in the absence of PPh₃, as it is well known that also chelating N-heterocyclic ligands bearing methylene or ethylene bridges can form very active catalysts in these kind of reactions (structure **IV**) [39].

Nevertheless, from the data in Table 1 it clearly emerges that chelating N-ligands **II** and **III** were unproductive when used alone, giving very low conversion values (<5%, Table 1, entries

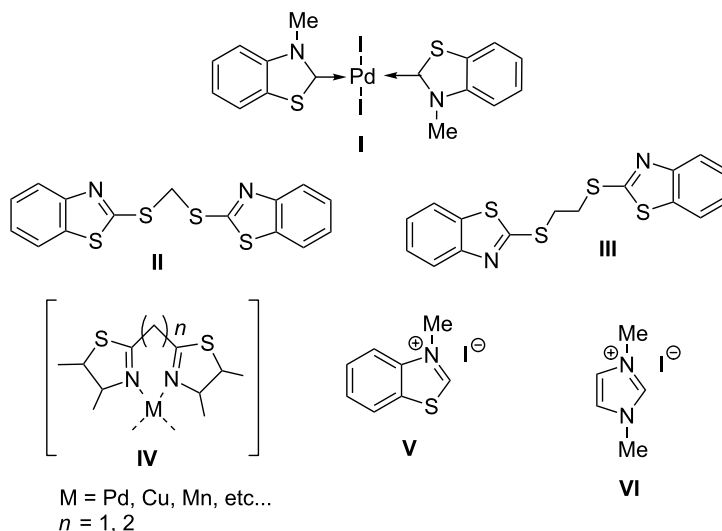
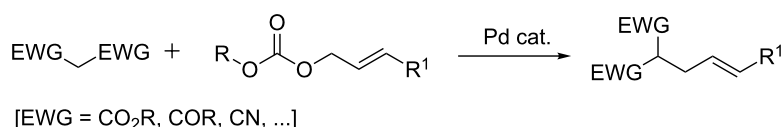


Figure 1: Complexes and ligands employed.



Scheme 1: Pd-catalyzed α-allylation of active methylene compounds.

Table 1: Optimization of reaction conditions.^a

$\text{EtO}_2\text{C}-\text{CH}_2-\text{CO}_2\text{Et} + \text{H}_3\text{C}-\text{O}-\text{C}(=\text{O})-\text{O}-\text{CH}_2-\text{CH}=\text{CH}_2 \xrightarrow[\text{solvent, } T, 2 \text{ h}]{\text{Pd/L}} \text{EtO}_2\text{C}-\text{CH}(\text{CO}_2\text{Et})-\text{CH}_2-\text{CH}=\text{CH}_2 + \text{EtO}_2\text{C}-\text{C}(\text{CH}_2\text{CH}=\text{CH}_2)_2$							
Entry	Pd source (%)	Ligand (mol %)		Solvent	<i>T</i> (°C)	Conv. % ^b	Selectivity ^c 1:2
		PPh ₃	other				
1	Pd(OAc) ₂ (2)	4	II (4)	CH ₂ Cl ₂	25	100	70:30
2	Pd(OAc) ₂ (2)	–	II (20)	CH ₂ Cl ₂	25	<5	–
3	Pd(OAc) ₂ (2)	20	–	CH ₂ Cl ₂	25	100	55:45
4	Pd ₂ dba ₃ (2)	4	II (4)	CH ₂ Cl ₂	25	100	60:40
5	Pd(OAc) ₂ (2)	4	II (4)	THF	25	10	99:1
6	Pd(OAc) ₂ (2)	20	–	THF	70	100	50:50
7	Pd ₂ dba ₃ (2)	4	II (4)	THF	70	100	63:37
8	Pd ₂ dba ₃ (5)	10	II (10)	THF	70	100	70:30
9	Pd(OAc) ₂ (2)	4	III (4)	CH ₂ Cl ₂	25	100	65:35
10	Pd ₂ dba ₃ (2)	4	III (4)	CH ₂ Cl ₂	25	100	62:38
11	Pd ₂ dba ₃ (2)	–	III (20)	CH ₂ Cl ₂	25	<5	–
12	I (2)	–	–	THF	25	100	99:1
13	Pd ₂ dba ₃ (2)	–	V (4) ^d	THF	25	48	96:4
14	Pd ₂ dba ₃ (2)	–	V (8) ^d	THF	25	100	97:3
15	Pd(OAc) ₂ (2)	–	V (8) ^d	THF	25	100	95:5
16	Pd ₂ dba ₃ (2)	–	VI (8) ^d	THF	25	16	98:2

^aReaction conditions: diethyl malonate (1.2 mmol), methyl allyl carbonate (1 mmol), Pd source, ligand, in 5 mL of solvent. ^bConversions are evaluated based on disappearance of carbonate. ^cThe 1:2 ratio is determined on the base of GLC peak areas. ^dNaH was added to generate carbene ligand (see Experimental section).

2 and 11). In contrast, PPh₃ provided complete conversions but afforded almost equimolar mixtures of mono- and bis-allylated products (ca. 50:50, Table 1, entries 3 and 6). Disappointing results in terms of selectivity were also found by combining the two types of ligands, although in these cases a slightly higher selectivity in favour of mono-allylated product **1** was observed (on average 65:35) probably due to the steric influence of chelating ligands **II** and **III** (Table 1, entries 1, 4, 5, and 7–10). Other parameters such as temperature, solvents, catalyst loading and palladium sources proved to have a negligible effect on the reaction outcome.

A special behaviour was observed with Pd–carbene complex **I** as precatalyst. Indeed, with 2 mol % of **I** prepared ex situ [37], the reaction carried out in dry THF reached a complete conversion in only 2 hours at room temperature, with the selective formation of the mono-allylated product **1** (Table 1, entry 12). Interestingly, the same result was achieved using the Pd–carbene complex prepared in situ from Pd₂dba₃ and 3-methylbenzothiazolium iodide (**V**) as a carbene precursor (Table 1, entry 14). In this case, to generate the carbene ligand, the addition of the base NaH was necessary for the proton abstraction at the C2 position of the thiazolium salt. In addition,

the use of sub-stoichiometric amounts of **V** afforded correspondingly lower conversions without altering the chemoselectivity of the process (Table 1, entry 13).

If palladium acetate was used as precatalyst, an induction period was observed, thus indicating the need for the reduction of the Pd(II) precatalyst to the Pd(0) active species (Table 1, entry 15).

Finally, we also compared the performance of our 3-methylbenzothiazol-2-ylidene carbene ligand with that of the analogous 1,3-dimethylimidazol-2-ylidene by Herrmann et al. [40], prepared in situ from 1,3-dimethylimidazolium iodide (**VI**).

The reaction carried out under the protocol conditions afforded in 2 h the monoallylated compound **1** in a low yield (16%) confirming the superior efficiency of benzothiazole–carbene (Table 1, entry 16).

A possible explanation of the different behavior displayed by these two carbene ligands can be found in the different aromatic character of their (benzothiazole and imidazole) heterocyclic rings. It is well known that this feature can strongly affect the

nucleophilicity of these NHC species, and ultimately can influence their ability of acting as a σ -donor towards the metal. In particular, the higher the aromatic character of the heterocycle the lower is the back-donation by palladium, and this effect would enhance the electron density on the metal rendering it more reactive. On these bases, we can speculate that the benzothiazole–carbene ligand deriving from **V**, should be more active (being a better σ -donor) than the corresponding imidazole (deriving from **VI**) due to its higher aromatic character. Studies are in progress to verify this assumption.

With optimized conditions in hand, we widened the scope of our investigation by extending the coupling to a series of 1,3-

dicarbonyl compounds and allylic carbonates (Table 2). For these reactions, to further simplify the operating procedure of the proposed protocol, we chose to use the palladium–carbene catalyst prepared in situ as reported above (Table 1, entries 20–22).

The data in Table 2 show that the reactions proceeded smoothly with yields ranging from 64% to 98% and a complete selectivity in favour of the mono-allylated compounds in most of the examined combinations.

Predictably, the reactivity of β -dicarbonyl compounds (i.e., conversion values and reaction times) was found to depend on

Table 2: α -allylation of 1,3-dicarbonyl compounds^a.

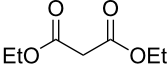
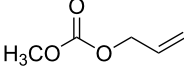
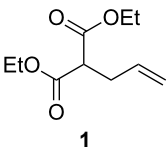
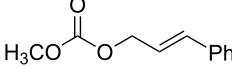
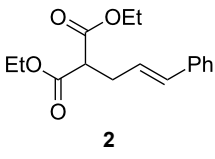
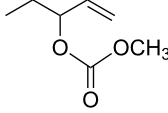
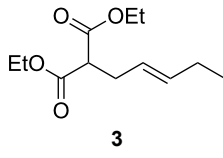
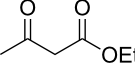
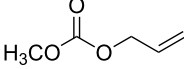
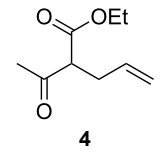
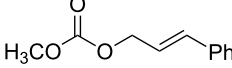
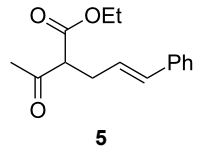
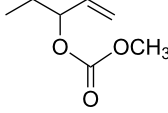
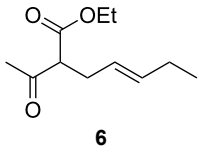
$\text{R}-\text{C}(=\text{O})-\text{CH}_2-\text{C}(=\text{O})-\text{R}^1 + \text{H}_3\text{CO}-\text{C}(=\text{O})-\text{O}-\text{CH}_2-\text{CH}=\text{CH}-\text{R}^2 \xrightarrow[\text{THF, rt}]{\text{"Pd-carbene"}} \text{R}-\text{C}(=\text{O})-\text{CH}(\text{CH}=\text{CH}-\text{R}^2)-\text{C}(=\text{O})-\text{R}^1$						
Entry	Substrate	Allylic carbonate	<i>t</i> (h)	Product	Conv. (%) ^b	Yield (%) ^b
1			2	 1	99	97
2			2	 2	89	83 ^c (88) ^b
3			6	 3	90	86 ^c (89) ^b
4			3	 4	>99	98
5			6	 5	91	90
6			8	 6	84	75 ^c (81) ^b

Table 2: α -allylation of 1,3-dicarbonyl compounds^a. (continued)

7			7		>99	64 ^d
8			8		88	82
9			9		78	71 ^c (74) ^b

^aReaction conditions: dicarbonyl compound (1.2 mmol), allyl carbonate (1 mmol), Pd₂dba₃ (0.02 mmol) benzothiazolium iodide **V** (0.08 mmol), NaH (0.1 mmol) in 5 mL of solvent (see Supporting Information File 1). ^bConversions and yields were evaluated via GLC by using diethylene glycol di-*n*-butyl ether as internal standard. ^cIsolated product. ^dA mixture of mono- and diallylated products in a 64:36 ratio was formed.

the nucleophilic strength of the intermediate enolates, and ultimately on pK_a values (reactivity scale: diethyl malonate pK_a 13.5 > acetoacetate pK_a 11.0 > acetylacetone pK_a 8.9). As an example, diethyl malonate reacted with allyl methyl carbonate much faster than acetylacetone, reaching the complete conversion in only 2 hours (vs 7 hours of acetylacetone, Table 2, entries 1 and 7).

In a similar predictable manner, selectivity was affected by the steric hindrance of allyl carbonate. This influence was evident in the case of the slower reactions of acetylacetone, for which the sterically more hindered cinnamyl- and pentenyl methyl carbonates afforded exclusively the monoallylated products (Table 2, entries 8 and 9), while the less hindered methyl allyl carbonate, afforded also remarkable amounts of the diallylated compounds (64:36 ratio, Table 2, entry 7).

Conclusion

In conclusion, we have found that Pd-benzothiazole carbene complex **I** can act as an efficient catalyst for the Tsuji–Trost α -allylation of active methylene compounds carried out under neutral conditions and using carbonates as allylating agents. The proposed protocol is not only highly chemoselective, but occurs under very mild temperature conditions and the operating procedure is further simplified employing the catalyst prepared in situ. In addition, benzothiazol-2-ylidene ligands proved to be not only more efficient in terms of selectivity than the toxic phosphanes but can compete favourably also with the analogous and more widely used NHC carbenes deriving from imidazole.

Supporting Information

Supporting Information File 1

General methods, synthetic procedures, characterization data of all new compounds.

[<http://www.beilstein-journals.org/bjoc/content/supplementary/1860-5397-11-111-S1.pdf>]

Acknowledgements

We thank the University of Bari, the Italian Ministry of Instruction, University and Research (MIUR), and the Regione Puglia (“PON Ricerca e Competitività” 2007–2013—Avv. 254/Ric. del 18/05/2011, Project PONA3 00369 “Laboratorio SISTEMA”) for financial support.

References

1. Tsuji, J. *Tetrahedron* **1986**, *42*, 4361–4401. doi:10.1016/S0040-4020(01)87277-X
2. Tsuji, J.; Minami, I. *Acc. Chem. Res.* **1987**, *20*, 140–145. doi:10.1021/ar00136a003
And references cited therein.
3. Trost, B. M. *Acc. Chem. Res.* **1980**, *13*, 385–393. doi:10.1021/ar50155a001
4. Trost, B. M.; Verhoeven, T. R. *Comprehensive Organometallic Chemistry*; Elsevier, 1982; Vol. 8, pp 799–938. doi:10.1016/B978-008046518-0.00121-5
And references cited therein.
5. Trost, B. M.; Van Vranken, D. L. *Chem. Rev.* **1996**, *96*, 395–422. doi:10.1021/cr9409804
6. Sigismondi, S.; Sinou, D. J. *Mol. Catal. A* **1997**, *116*, 289–296. doi:10.1016/S1381-1169(96)00145-8

7. Tsuji, J. *Palladium Reagents and Catalysts*; Wiley: Chichester, 2004. doi:10.1002/0470021209
8. Nakagawa, H.; Hirabayashi, T.; Sakaguchi, S.; Ishii, Y. *J. Org. Chem.* **2004**, *69*, 3474–3477. doi:10.1021/jo049828k
9. Trost, B. M. *Org. Process Res. Dev.* **2012**, *16*, 185–194. doi:10.1021/op200294r
And references cited therein.
10. Uozumi, Y.; Shibatomi, K. *J. Am. Chem. Soc.* **2001**, *123*, 2919–2920. doi:10.1021/ja005866j
11. Park, K. H.; Son, S. U.; Chung, Y. K. *Org. Lett.* **2002**, *4*, 4361–4363. doi:10.1021/ol027089t
12. Mitsudome, T.; Nose, K.; Mori, K.; Mizugaki, T.; Ebitani, K.; Jitsukawa, K.; Kaneda, K. *Angew. Chem., Int. Ed.* **2007**, *119*, 3352–3354. doi:10.1002/ange.200604644
Angew. Chem., Int. Ed. **2007**, *46*, 3288–3290. doi:10.1002/anie.200604644
13. Lamblin, M.; Nassar-Hardy, L.; Hierso, J.-C.; Fouquet, E.; Felpin, F.-X. *Adv. Synth. Catal.* **2010**, *352*, 33–79. doi:10.1002/adsc.200900765
14. Nakoji, M.; Kanayama, T.; Okino, T.; Takemoto, Y. *Org. Lett.* **2001**, *3*, 3329–3331. doi:10.1021/ol016567h
15. Ibrahim, I.; Córdova, A. *Angew. Chem., Int. Ed.* **2006**, *45*, 1952–1956. doi:10.1002/anie.200504021
16. Allen, A. E.; MacMillan, D. W. C. *Chem. Sci.* **2012**, *3*, 633–658. doi:10.1039/c2sc00907b
17. Zhao, X.; Liu, D.; Xie, F.; Liu, Y.; Zhang, W. *Org. Biomol. Chem.* **2011**, *9*, 1871–1875. doi:10.1039/c0ob00915f
18. Dickschat, A. T.; Behrends, F.; Surmiak, S.; Weiß, M.; Eckert, H.; Studer, A. *Chem. Commun.* **2013**, *49*, 2195–2197. doi:10.1039/c3cc00235g
19. Noda, H.; Motokura, K.; Miyaji, A.; Baba, T. *Adv. Synth. Catal.* **2013**, *355*, 973–980. doi:10.1002/adsc.201300063
20. Shibuya, R.; Lin, L.; Nakahara, Y.; Mashima, K.; Ohshima, T. *Angew. Chem., Int. Ed.* **2014**, *53*, 4377–4381. doi:10.1002/anie.201311200
21. Liu, K.; Hovey, M. T.; Scheidt, K. A. *Chem. Sci.* **2014**, *5*, 4026–4031. doi:10.1039/C4SC01536C
22. Denizalti, S.; Türkmen, H.; Çetinkaya, B. *Turk. J. Chem.* **2014**, *38*, 679–684. doi:10.3906/kim-1312-60
23. Wahl, B.; Giboulot, S.; Mortreux, A.; Castanet, Y.; Sauthier, M.; Liron, F.; Poli, G. *Adv. Synth. Catal.* **2012**, *354*, 1077–1083. doi:10.1002/adsc.201100848
24. Ranu, B. C.; Chattopadhyay, K.; Adak, L. *Org. Lett.* **2007**, *9*, 4595–4598. doi:10.1021/ol702099v
25. Tietze, L. F.; Hippe, T.; Steinmetz, A. *Chem. Commun.* **1998**, 793–794. doi:10.1039/a707670c
26. Díez-González, S.; Marion, N.; Nolan, S. P. *Chem. Rev.* **2009**, *109*, 3612–3676. doi:10.1021/cr900074m
27. Hahn, F. E.; Jahnke, M. C. *Angew. Chem., Int. Ed.* **2008**, *47*, 3122–3172. doi:10.1002/anie.200703883
28. Kantchev, E. A. B.; O'Brien, C. J.; Organ, M. G. *Angew. Chem., Int. Ed.* **2007**, *46*, 2768–2813. doi:10.1002/anie.200601663
29. Herrmann, W. A. *Angew. Chem., Int. Ed.* **2002**, *41*, 1290–1309. doi:10.1002/1521-3773(20020415)41:8<1290::AID-ANIE1290>3.0.CO;2-Y
30. Shirasaki, H.; Kawakami, M.; Yamada, H.; Arakawa, R.; Sakaguchi, S. *J. Organomet. Chem.* **2013**, *726*, 46–55. doi:10.1016/j.jorganchem.2012.12.015
31. Toselli, N.; Martin, D.; Buono, G. *Org. Lett.* **2008**, *10*, 1453–1456. doi:10.1021/ol800225t
32. Zhang, T.; Shi, M.; Zhao, M. *Tetrahedron* **2008**, *64*, 2412–2418. doi:10.1016/j.tet.2008.01.017
33. Roseblade, S. J.; Ros, A.; Monge, D.; Alcarazo, M.; Álvarez, E.; Lassaletta, J. M.; Fernández, R. *Organometallics* **2007**, *26*, 2570–2578. doi:10.1021/om070063r
34. Sato, Y.; Yoshino, T.; Mori, M. *Org. Lett.* **2003**, *5*, 31–33. doi:10.1021/ol026961v
35. Bonnet, L. G.; Douthwaite, R. E.; Kariuki, B. M. *Organometallics* **2003**, *22*, 4187–4189. doi:10.1021/om034050z
36. Vasil'ev, A. A.; Zlotin, S. G. *Mendeleev Commun.* **2014**, *24*, 23–25. doi:10.1016/j.mencom.2013.12.007
37. Caló, V.; Del Sole, R.; Nacci, A.; Schingaro, E.; Scordari, F. *Eur. J. Org. Chem.* **2000**, 869–871. doi:10.1002/(SICI)1099-0690(200003)2000:6<869::AID-EJOC869>3.0.CO;2-I
38. Caló, V.; Nacci, A.; Monopoli, A. *J. Organomet. Chem.* **2005**, *690*, 5458–5466. doi:10.1016/j.jorganchem.2005.07.097
And references cited therein.
39. Aggarwal, V. K.; Bell, L.; Coogan, M. P.; Jubault, P. *J. Chem. Soc., Perkin Trans. 1* **1998**, 2037–2042. doi:10.1039/a802362j
40. Herrmann, W. A.; Elison, M.; Fischer, J.; Köcher, C.; Artus, G. R. J. *Angew. Chem., Int. Ed. Engl.* **1995**, *34*, 2371–2374. doi:10.1002/anie.199523711

License and Terms

This is an Open Access article under the terms of the Creative Commons Attribution License (<http://creativecommons.org/licenses/by/2.0>), which permits unrestricted use, distribution, and reproduction in any medium, provided the original work is properly cited.

The license is subject to the *Beilstein Journal of Organic Chemistry* terms and conditions: (<http://www.beilstein-journals.org/bjoc>)

The definitive version of this article is the electronic one which can be found at:
[doi:10.3762/bjoc.11.111](https://doi.org/10.3762/bjoc.11.111)